

Symbiosis Superiority

Sustainability



(Code: 4729)

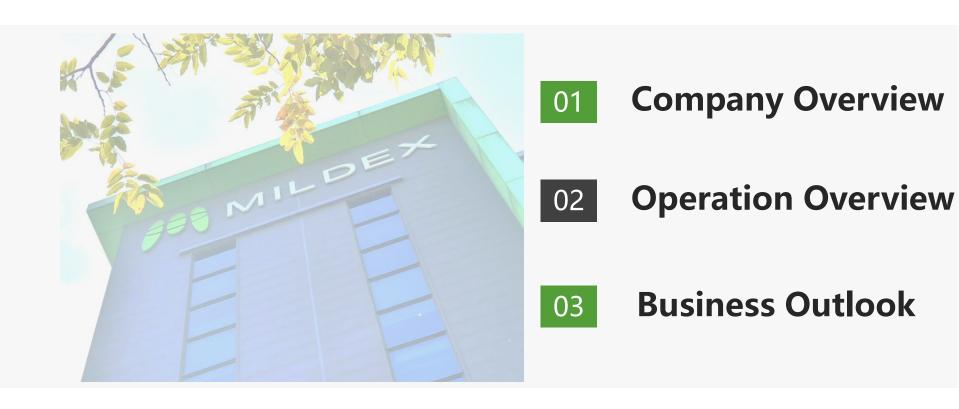
MILDEX OPTICAL INC.

2023 Investor Conference

Presented by: Sophia Hsieh


Date: 2023-7-14

Contents

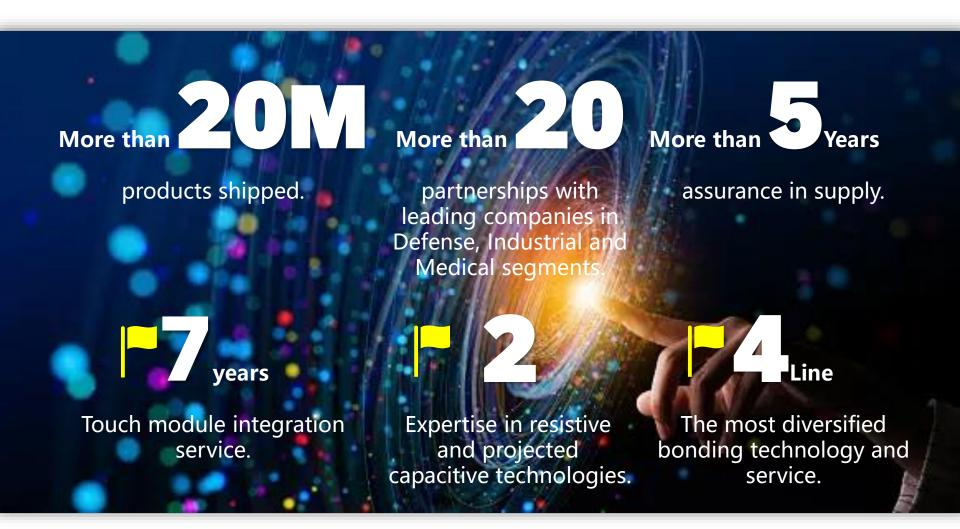


Disclaimer

This presentation and release contain "forward-looking statements" which may include projections of future results of operations, financial condition or business prospects based on our own information and other sources. • Our actual results of operations, financial condition or business prospects may differ from those expressed or implied in these forward-looking statements for a variety of reasons, including but not limited to market demand, price fluctuations, competition, international economic conditions, supply chain issues, exchange rate fluctuations and other risks and factors beyond our control. • The forward-looking statements in this release reflect the current belief of Mildex company as of the date of this release. Mildex company undertakes no obligation to update these forward-looking statements for events or circumstances that occur subsequent to such date.



About Mildex



About Mildex










General Information



2005.05.26



Capital

7.77B



IPO Date

2009.02.24



2022 Revenue

NT 13.67B



Location

Kaohsiung Industrial



Employee

365

Applications I

1

Medical







Medical Management System

Diagnostic Medical

Surgical Systems

Applications II

2

Defense







Helicopter Command System

Fighter Command System

Rugged NB

Applications III

3

Industrial







Industrial Tablet

Automation

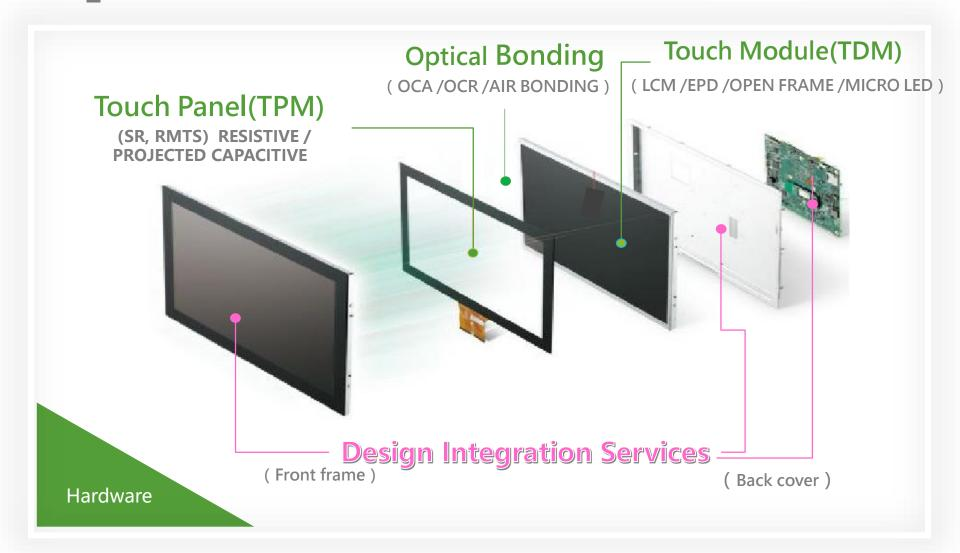
IoT

Applications IV

4 O **Smart Living** Commercial **Transportation** Self-service kiosk **Fitness Machine Commercial Aircraft Digital Signage Smart Home** Rail

Mildex Can Help

2005 TPM 2017 2021 TDM TDM+



Mildex Can Help



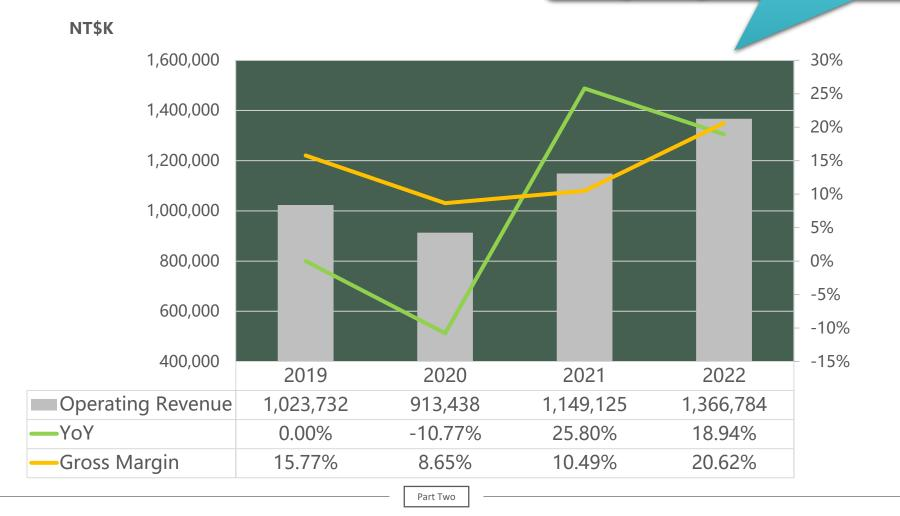


Operating Performance

Items	2023Q1		2022Q4		2022Q1		QoQ	YoY
Operating Revenue	315,664	100%	293,864	100%	346,495	100%	8%	-9%
Gross Profit	60,973	19%	51,930	18%	56,357	16%	17%	8%
Operating Expenses	55,642	17%	48,728	17%	49,884	14%	14%	12%
Operating Income	5,331	2%	3,202	1%	6,473	2%	66%	-18%
Non-operating Income and Expenses	13,510	4%	319	0%	462	0%	4135%	2824%
Pretax Income from Continuing Operations	18,841	6%	3,521	1%	6,935	2%	435%	172%
Profit from Contrinuing Operations	16,142	5%	3,521	1%	3,530	1%	358%	357%
EPS	0.18		0.06		0.04		200%	350%

Operating Performance

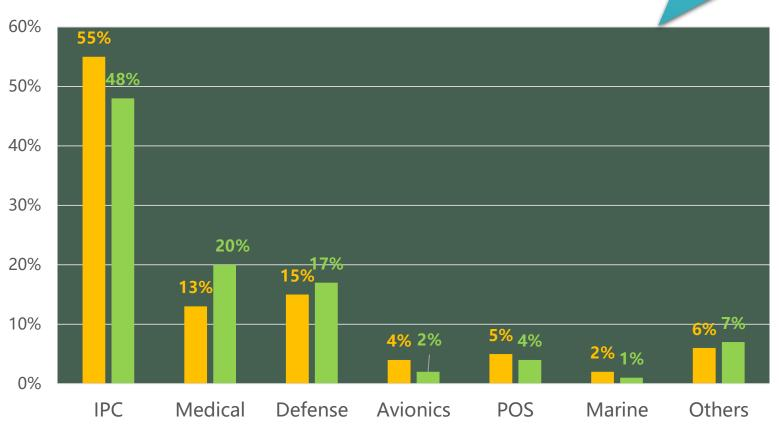
 Operating performance is getting better



Application

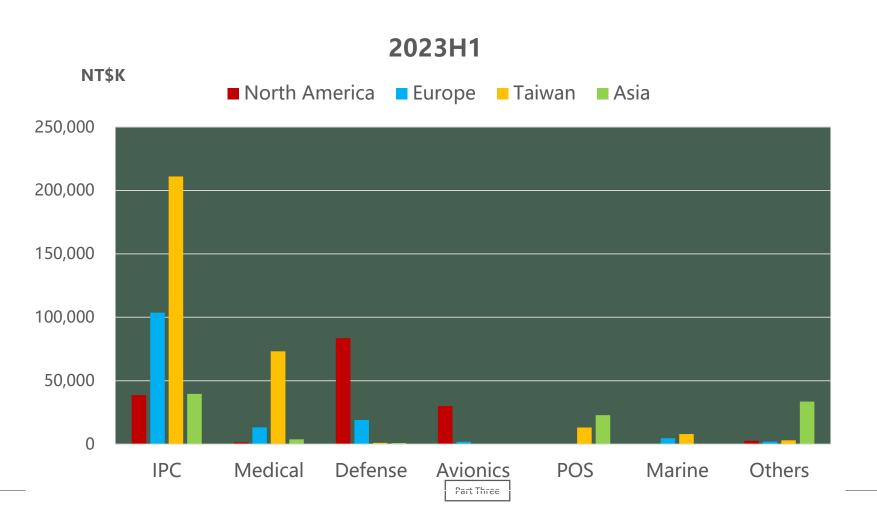
- Application diversification
- The proportion of medical and defense is rising





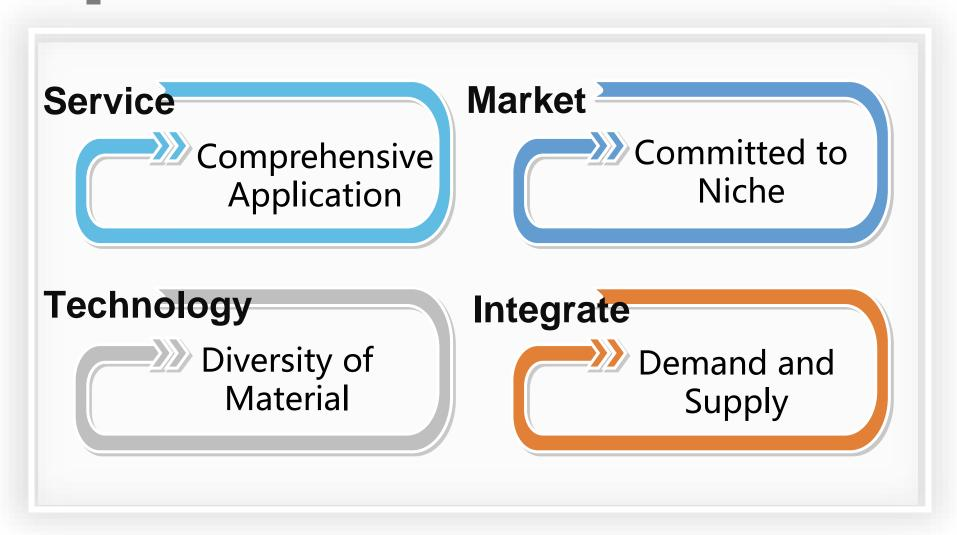
Part Two

Regional Application





Development Planning



Development Planning



Transparent Micro LED

wearable, automotive



Joint Light Tactical Vehicle

performance replaces Humvee



(Code: 4729) MILDEX OPTICAL INC

Q & A